

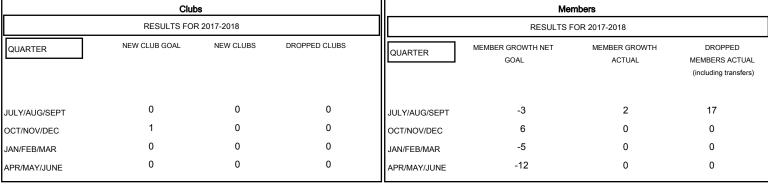
MONTHLY MEMBERSHIP PROGRESS REPORT

District 11 B1

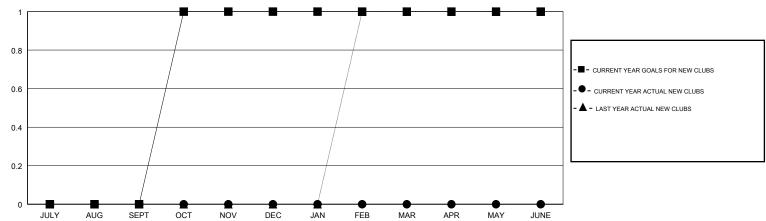
Results as of: 08/31/2017

GMT CA

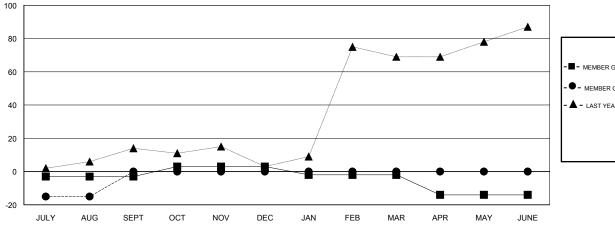




GOALS AND ACTUAL NEW CLUBS CUMULATIVE



GOALS AND ACTUAL MEMBERS CUMULATIVE



CLICK HERE FOR CUMULATIVE

MEMBERSHIP DATA

| -■- MEMBER GROWTH NET GOAL | |
|-----------------------------------|--|
| - ● - MEMBER GROWTH ACTUAL | |
| - ▲ - LAST YEAR MEMBERSHIP ACTUAL | |
| | |
| | |
| | |

| DROPPED CLUBS: 0 | |
|------------------|----|
| DROPPED MEMBERS | |
| DECEASED | 1 |
| CLUB CANCELLED | 0 |
| OTHER | 16 |
| TOTAL | 17 |

| 2 CLUBS OF 39 ADDED 1 OR MORE | GENDER DISTRIBUTION | |
|-------------------------------|---------------------|-----------------|
| NEW MEMBERS | MALE | 704 |
| | FEMALE | 335 |
| | Women Percentag | e Fiscal Year G |

| Women Percentage Fiscal Year Goal: 20% |
|--|
| TOTAL FAMILY UNIT MEMBERS |

| FAMILY MEMBERS PAYING HALF | 101 |
|----------------------------|-----|
| DUES | |
| | |

704 (67.76%)

335 (32.24%)

198